PRODUCT DATA

LDS V8900 Shaker

High-Force Electrodynamic Shaker

The LDS® V8900 shaker is ideal for vibration and mechanical testing using sinusoidal, random or transient excitation. Systems are available in various forms to meet customers' requirements, for example: Lin-E-Air trunnion-mounted with a body rotation gearbox; combined with a horizontal hydrostatic slip table; silencer for shaker cooling fan; thermal management; quiet mode.







V8900 Combo-Mounted Shaker with HBT Slip Table

Trunnion-Mounted Shaker Specification (for combo performance contact your local Bruel & Kjaer representative)

Performance Parameters

Armature Diameter	440 mm (17.3 in)
Sine Force (peak)*	80.0 kN (17984 lbf)
Overturning Moment Restraint	3.0 kNm (26552 lbf in)
Max. Acceleration (sine peak)*	980.7 m/s² (100 g _n)
Random Force (rms)†	76.2 kN (17130 lbf)
Max. Acceleration (random rms)	686.5 m/s ² (70 g _n)
Max. ½-Sine Peak Shock Force†	
with XPA88K Amplifier	174.8 kN (39297 lbf)
with XPA128K Amplifier	254.1 kN (57124 lbf)
Velocity (sine peak)*	
Full field	1.8 m/s (70.9 in/s)
Reduced field	2.5 m/s (98.4 in/s)
Displacement	101.6 mm (4.0 in)
Usable Frequency Range •	5 Hz to 3000 Hz
Internal Load Support Capacity	800 kg (1763 lb)
Recommended Amplifier	LDS XPA88K, LDS XPA128K

- * The force, velocity, and acceleration parameters detailed here are based on the shaker when driven by the recommended LDS XPA-K amplifier.
- † Random and shock ratings assume an m₄₀ payload as specified by ISO5344; shock pulse 2 ms.
- Force will be reduced above 2200 Hz dependant upon payload and payload fixture dynamic response.

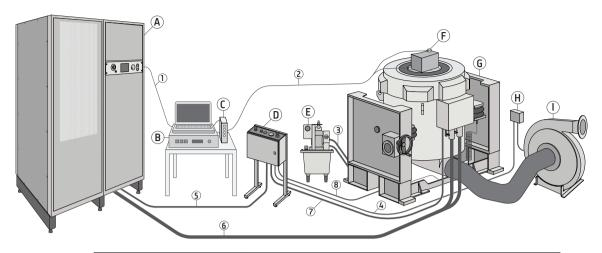
Characteristics

Armature Resonance (fn)	1800 Hz (nominal)
Lin-E-Air Body Resonance	< 5 Hz
Suspension Axial Stiffness	Nil
Suspension Cross-Axial Stiffness	28.6 kN/mm (163310 lbf/in)
Suspension Rotational Stiffness	94.5 kN m/rad (69699 lbf ft/rad)
Shaker Body Mass	4100 kg (9039 lb)
Total Weight	5900 kg (13007 lb)
Effective Mass of Moving Element:	
17 raised (hexagonal) inserts	77.5 kg (170.9 lb)
29 raised (hexagonal) inserts	79.0 kg (174.2 lb)
Stray Magnetic Field:‡	< 1.5 mT (15 gauss)

‡ Theoretic maximum, measured 150 mm (6 in) above table, full-field, at normal operating temperature.



Typical V8900 Vibration Test System



Equipment	Connections
A - Amplifier* B - Vibration Controller† C - Data Acquisition Unit† D - Pedestal Control Unit†‡ E - Shaker Hydraulic Pump* F - Accelerometer(s) G - V8900 Shaker H - Cooling Fan Starter Box* I - Cooling Fan	Vibration drive signal from vibration controller to amplifier Feedback signal from accelerometer(s) on armature/payload Oil supply (and return) for V8900 hydrostatic bearing Cooling fan on/off control from pedestal control unit CANbus CANbus between amplifier and pedestal control unit Armature drive power, field and degauss coils power from amplifier Interlocks, centre position control, and load support control Air supply for Lin-E-Air and load support

- * Requires 3-phase AC supply (380 to 480 V, 50/60 Hz)
 † Requires 1-phase AC supply (110 to 250 V, 50/60 Hz)
 ‡ Requires 6.9 bar (100 lbf/in²) air supply

XPA-K Amplifier Specification

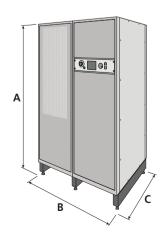
Amplifier Parameters

	LDS XPA88K	LDS XPA128K	
Power Range	88 kVA (nominal)	128 kVA (shock)	
Signal-to-Noise Ratio	Typically > 68 dB wrt to 100 V rms output§		
Input Impedance	100 kΩ (nominal)		
Total Harmonic Distortion	0.5 to 0.8 % at rated output into rated resistive load		
Input Sensitivity	Nominal 1.0 V for 100 V rms output		
Switching Frequency	150 kHz		
Rated Output Voltage	100 V rms (sine)		
Continuous Output Current	80 A rms (sine and random) per 8 kVA increment (128 kVA chassis limited to 800 Amps rms)		
Full Power Bandwidth	20 Hz to 3000 Hz		
Transient Output Current	240 A peak per 8 kVA increment for 100 ms (128 kVA chassis limited to 3,840 Amps peak for short transient tests)		
Module Efficiency	93 %		
Modulation Range	d.c. to 10 kHz		
Protection		prevent output devices their specification limit	

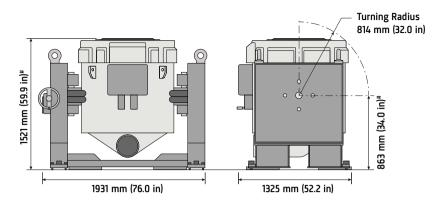
 $^{10\;\}text{k}\Omega$ input termination and rated resistive load connected.

Physical Characteristics

Dimensions		
Dimension A	1905 mm (75.0 in)	
Dimension B	1200 mm (47.2 in)	
Dimension C	824 mm (32.4 in)	
Shipping Weight		
LDS XPA88K Fully Populated	1100 kg (2425 lb)	
LDS XPA128K Populated to 88K	1105 kg (2436 lb)	
LDS XPA128K Fully Populated	1160 kg (2557 lb)	



Shaker Physical Characteristics



Dimension with body in mid-position and includes height of jacking pads.

V8900 Armature Inserts

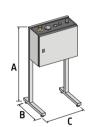
17 raised inserts, stainless steel, M8, M10, or 3/8 UNC

- 1 insert at centre of armature
- 8 inserts on 203.2 mm (8 in) PCD**
- 8 inserts on 406.4 mm (16 in) PCD**

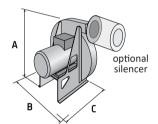
29 raised inserts, stainless steel, M8, M10, or 3/8 UNC

- 1 insert at centre of armature
- 4 inserts on 101.6 mm (4 in) PCD**
- 8 inserts on 203.2 mm (8 in) PCD**
- 8 inserts on 304.8 mm (12 in) PCD**
- 8 inserts on 406.4 mm (16 in) PCD**
- ** PCD = Pitch Circle Diameter

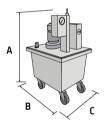
Standard Ancillaries++



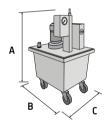
Pedestal Control Unit**



Cooling Fan§§



Shaker Hydraulic Unit



Slip Table Hydraulic Unit§§

- †† The following options (not shown) are available: The LDS Plinth Cover Kit, fitted to the amplifier and designed to prevent electrical equipment damage by vermin; Three-phase Mains Power Isolator suitable for Europe (contact your Bruel & Kjaer representative).
- ‡‡ Pedestal control unit includes; CANbus communications to amplifier, emergency stop, controls for Lin-E-Air and internal load support, indicators for armature position and internal load support pressure.
- §§ In Quiet Mode the system may be operated with the fan switched off for short periods at low force to minimise acoustic noise. An acoustic enclosure for cooling fan is not available from Bruel & Kjaer, and it is recommended that this is sourced locally if required.
- ## The slip table hydraulic unit is only required for combo systems and is in addition to the shaker hydraulic unit, which is always required.

	Pedestal Control Unit	50 Hz Fan	60 Hz Fan	Shaker Hydraulic Pump	Slip Table Hydraulic Pump
Dimension A	1066 mm (42.0 in)	1169 mm (46.0 in)***	1118 mm (44.0 in)***	840 mm (33.1 in)	1021 mm (40.2 in)
Dimension B	410 mm (16.1 in)	996 mm (39.2 in)***	946 mm (37.2 in)***	545 mm (21.5 in)	650 mm (25.6 in)
Dimension C	510 mm (20.1 in)	979 mm (38.5 in)	979 mm (38.5 in)	445 mm (17.5 in)	654 mm (25.7 in)
Weight	28 kg (62 lb)	458 kg (1010 lb)***	400 kg (882 lb)***	50 kg (110 lb)+++	75 kg (165 lb)†††

^{***} Optional silencer adds 750 mm (29.5 in) to overall length, 5.5 mm (0.2 in) to overall height, and 25 kg (55 lb) to overall weight.

^{†††} Weight when empty, without hydraulic fluid.

Environmental Data

Working Ambient Temperature Range:			
Shaker	+7 to 30 °C (+45 to 86 °F)		
XPA88K/XPA128K Amplifier	+5 to 30 °C (+41 to 86 °F)		
Maximum Acoustic Noise at 1 m (3.3 ft) Distance:*			
Shaker	110 dBA		
XPA88K/XPA128K Amplifier	78 dBA		
Cooling Fan	106 dBA		
Total Heat Dissipation:			
Shaker to Air (from body)	3.4 kW		
XPA88K Amplifier	10.5 kW		
XPA128K Amplifier	12.4 kW		
Cooling Fan	80.0 kW		
Cooling Airflow:			
Shaker via Cooling Fan	1.75 m³/s (3708 ft³/min)		
XPA88K Amplifier	2.50 m³/s (5297 ft³/min)		
XPA128K Amplifier	2.90 m³/s (6145 ft³/min)		

Maximum acoustic noise levels do not take into account any noise that may be generated due to payloads attached to the vibration testing system.

Electrical and Compressed Air Supply

Voltage 3-Phase (standard)	380 to 480 V, 50/60 Hz
Compressed Air Supply	6.9 bar (100 lbf/in²)
Total Electrical Requirements: amplifier, FPS, fan, and ancillaries (steady state)	126.15 kVA

Safety

Complies with the following EU directives:

 Machinery: 2006/42/EC - Low Voltage: 2014/35/EU - EMC: 2014/30/EU

- Designed in accordance with EN 61010-1:2010

Brüel & Kjær and all other trademarks, service marks, trade names, logos and product names are the property of Brüel & Kjær or a third-party company.